# BAY VIEW

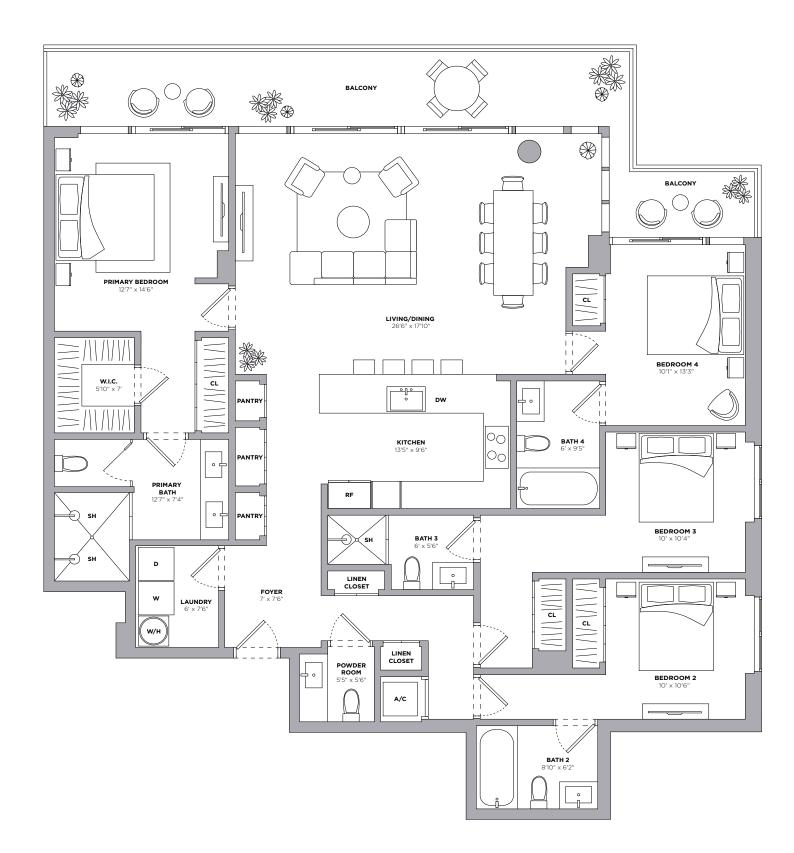
### 4 BEDROOMS 4.5 BATHROOMS

RESIDENCES 301, 401, 501 & 601

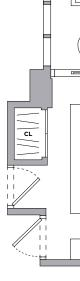
INTERIOR 2,111 SQ FT ~ 196 SQ M

EXTERIOR 321 SQ FT ~ 29 SQ M

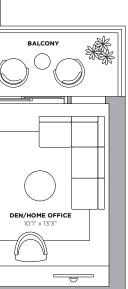
TOTAL 2,432 SQ FT ~ 225 SQ M



Stated dimensions are measured to the exterior boundaries of the exterior walls and the centerline of interior demising walls and in fact vary from the dimensions that would be determined by using the description and definition of the "Unit" set forth in the Declaration (which generally only includes the interior airspace between the perimeter walls and excludes interior structural components). For your reference, the area of the Unit, determined in accordance with those defined unit boundaries, is 2,111 square footage. Note that measurements of rooms set forth on this floor plan are generally taken at the greatest points of each given room (as if the room were a perfect rectangle), without regard for any cutouts. Accordingly, the area of the actual room will typically be smaller than the product obtained by multiplying the stated length times width. All dimensions are approximate and may vary with actual construction, and all floor plans and development plans are subject to change. í

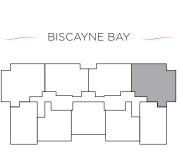






OPTION B

**3 BEDROOMS** 4.5 BATHROOMS DEN



SUNSET / CITY VIEW

**∢**N



### Sunset Collection

Residence

02

2 BEDROOMS 2.5 BATHROOMS DEN

RESIDENCES

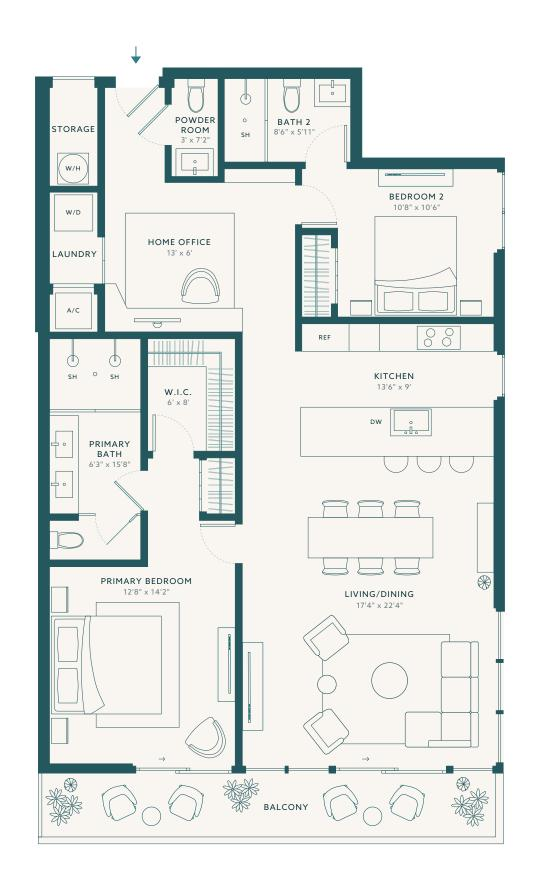
302, 402, 502 & 602

**INTERIOR** 1,450 SQ FT ~ 135 SQ M

EXTERIOR

168 SQ FT ~ 15 SQ M

**TOTAL** 1,618 SQ FT ~ 150 SQ M



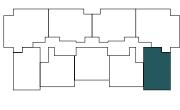
O Sunset View

Stated dimensions are measured to the exterior boundaries of the exterior walls and the centerline of interior demising walls and in fact vary from the dimensions that would be determined by using the description and definition of the "Unit" set forth in the Declaration (which generally only includes the interior airspace between the perimeter walls and excludes interior structural components). For your reference, the area of the Unit, determined in accordance with those defined unit boundaries, is 1,450 square footage. Note that measurements of rooms set forth on this floor plan are generally taken at the greatest points of each given room (as if the room were a perfect rectangle), without regard for any cutouts. Accordingly, the area of the actual room will typically be smaller than the product obtained by multiplying the stated length times width. All dimensions are approximate and may vary with actual construction, and all floor plans are subject to change.





#### WATERFRONT VIEW



SUNSET VIEW

í



### Waterfront View

### Waterfront Collection

Residence

03

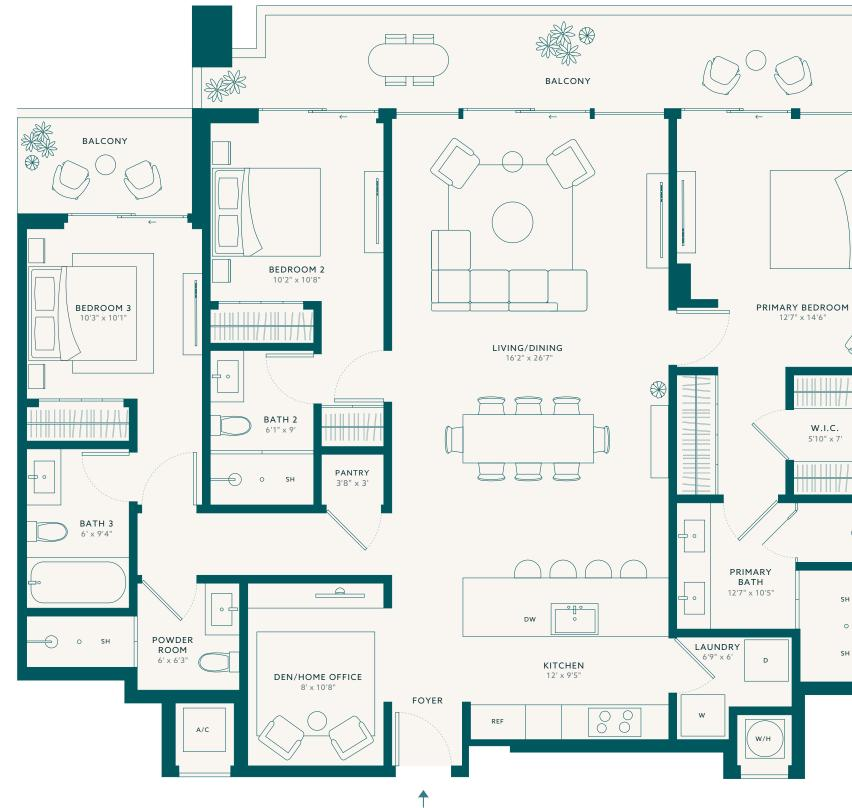
3 BEDROOMS 4 BATHROOMS DEN

**RESIDENCES** 403 & 603

**INTERIOR** 1,811 SQ FT ~ 168 SQ M

**EXTERIOR** 293 SQ FT ~ 27 SQ M

**TOTAL** 2,104 SQ FT ~ 195 SQ M



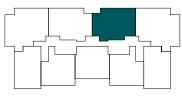
Stated dimensions are measured to the exterior boundaries of the exterior walls and the centerline of interior demising walls and in fact vary from the dimensions that would be determined by using the description and definition of the "Unit" set forth in the Declaration (which generally only includes the interior airspace between the perimeter walls and excludes interior structural components). For your reference, the area of the Unit, determined in accordance with those defined unit boundaries, is 1,811 square footage. Note that measurements of rooms set forth on this floor plan are generally taken at the greatest points of each given room (as if the room were a perfect rectangle), without regard for any cutouts. Accordingly, the area of the actual room will typically be smaller than the product obtained by multiplying the stated length times width. All dimensions are approximate and may vary with actual construction, and all floor plans are subject to change.





### **∢** N

### WATERFRONT VIEW



SUNSET/CITY VIEW

í

D7 BAY VIEW

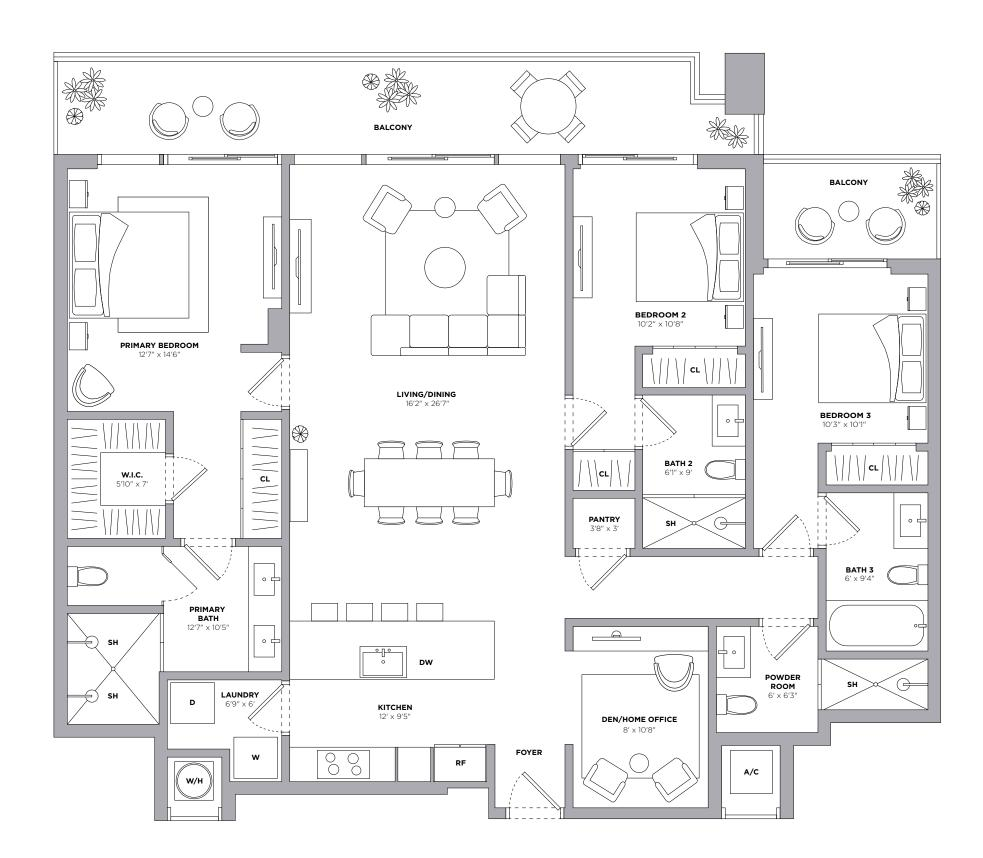
3 BEDROOMS 4 BATHROOMS DEN

RESIDENCES 407 & 607

INTERIOR 1,811 SQ FT ~ 168 SQ M

EXTERIOR 293 SQ FT ~ 27 SQ M

TOTAL 2,104 SQ FT ~ 195 SQ M



Stated dimensions are measured to the exterior boundaries of the exterior walls and the centerline of interior demising walls and in fact vary from the dimensions that would be determined by using the description and definition of the "Unit" set forth in the Declaration (which generally only includes the interior airspace between the perimeter walls and excludes interior structural components). For your reference, the area of the Unit, determined in accordance with those defined unit boundaries, is 1,811 square footage. Note that measurements of rooms set forth on this floor plan are generally taken at the greatest points of each given room (as if the room were a perfect rectangle), without regard for any cutouts. Accordingly, the area of the actual room will typically be smaller than the product obtained by multiplying the stated length times width. All dimensions are approximate and may vary with actual construction, and all floor plans are subject to change.





SUNSET CITY VIEW

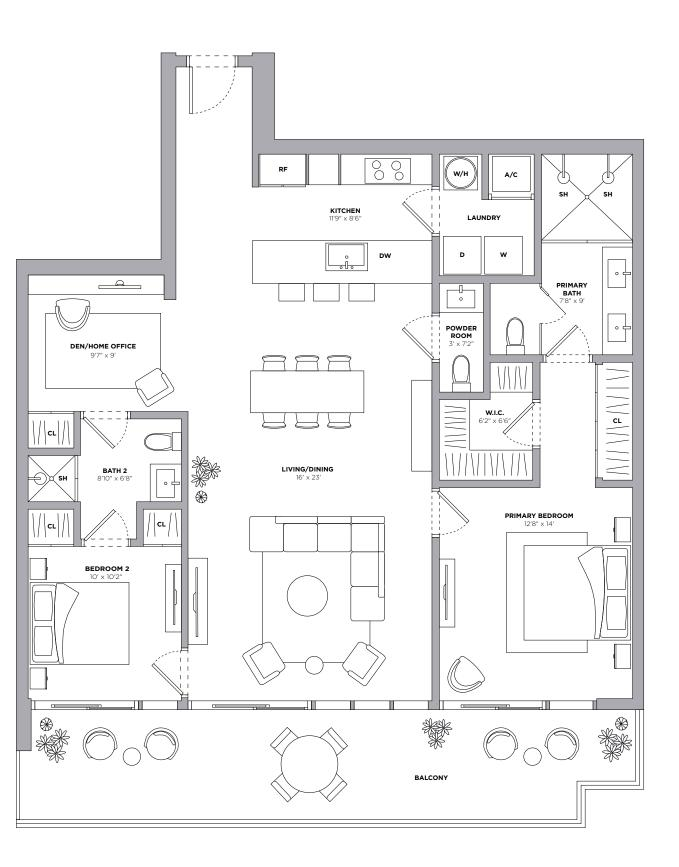
2 BEDROOMS 2.5 BATHROOMS DEN

RESIDENCES 308, 408, 508 & 608

INTERIOR 1,432 SQ FT ~ 133 SQ M

EXTERIOR 301 SQ FT ~ 28 SQ M

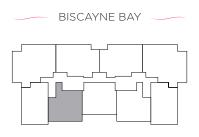
TOTAL 1,733 SQ FT ~ 161 SQ M



Stated dimensions are measured to the exterior boundaries of the exterior walls and the centerline of interior demising walls and in fact vary from the dimensions that would be determined by using the description and definition of the "Unit" set forth in the Declaration (which generally only includes the interior airspace between the perimeter walls and excludes interior structural components). For your reference, the area of the Unit, determined in accordance with those defined unit boundaries, is 1,432 square footage. Note that measurements of rooms set forth on this floor plan are generally taken at the greatest points of each given room (as if the room were a perfect rectangle), without regard for any cutouts. Accordingly, the area of the actual room will typically be smaller than the product obtained by multiplying the stated length times width. All dimensions are approximate and may vary with actual construction, and all floor plans and development plans are subject to change. í







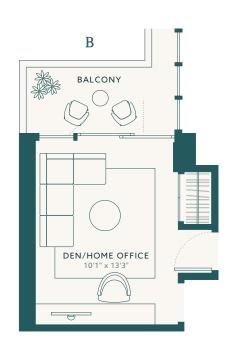


### Waterfront Collection

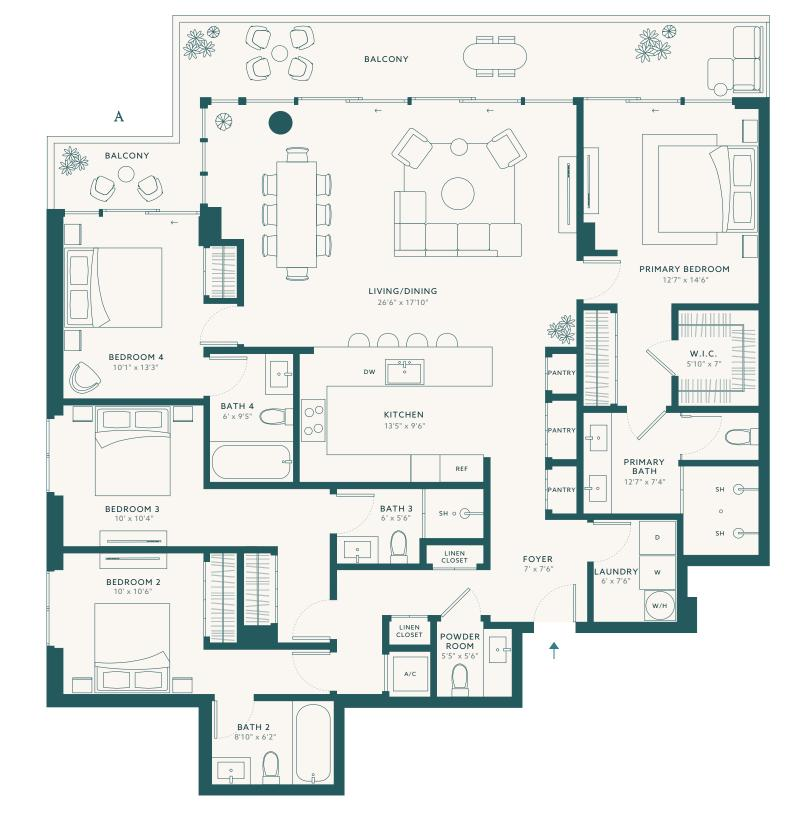
Residence

Option A 4 BEDROOMS 4.5 BATHROOMS

Option B 3 BEDROOMS 4.5 BATHROOMS DEN



Waterfront View



**RESIDENCES** 309, 409, 509 & 609

**INTERIOR** 2,111 SQ FT ~ 196 SQ M

EXTERIOR

321 SQ FT ~ 29 SQ M

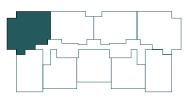
**TOTAL** 2,432 SQ FT ~ 225 SQ M

Stated dimensions are measured to the exterior boundaries of the exterior walls and the centerline of interior demising walls and in fact vary from the dimensions that would be determined by using the description and definition of the "Unit" set forth in the Declaration (which generally only includes the interior airspace between the perimeter walls and excludes interior structural components). For your reference, the area of the Unit, determined in accordance with those defined unit boundaries, is 2,111 square footage. Note that measurements of rooms set forth on this floor plan are generally taken at the greatest points of each given room (as if the room were a perfect rectangle), without regard for any cutouts. Accordingly, the area of the actual room will typically be smaller than the product obtained by multiplying the stated length times width. All dimensions are approximate and may vary with actual construction, and all floor plans are subject to change.



### < N

### WATERFRONT VIEW





### Sunset Collection

Residence

10

2 BEDROOMS 2.5 BATHROOMS DEN

RESIDENCES

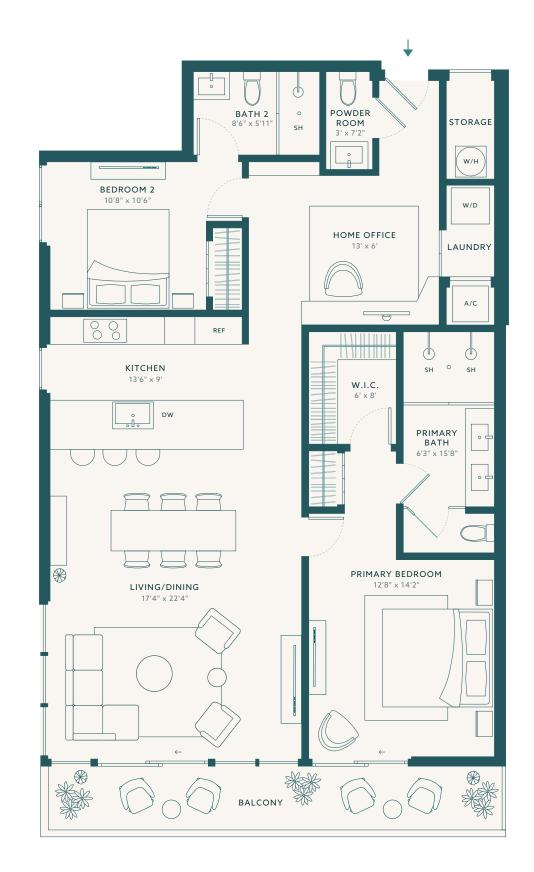
310, 410, 510 & 610

**INTERIOR** 1,450 SQ FT ~ 135 SQ M

EXTERIOR

168 SQ FT ~ 15 SQ M

**TOTAL** 1,618 SQ FT ~ 150 SQ M



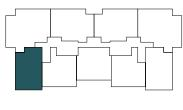
O Sunset View

Stated dimensions are measured to the exterior boundaries of the exterior walls and the centerline of interior demising walls and in fact vary from the dimensions that would be determined by using the description and definition of the "Unit" set forth in the Declaration (which generally only includes the interior airspace between the perimeter walls and excludes interior structural components). For your reference, the area of the Unit, determined in accordance with those defined unit boundaries, is 1,450 square footage. Note that measurements of rooms set forth on this floor plan are generally taken at the greatest points of each given room (as if the room were a perfect rectangle), without regard for any cutouts. Accordingly, the area of the actual room will typically be smaller than the product obtained by multiplying the stated length times width. All dimensions are approximate and may vary with actual construction, and all floor plans are subject to change.



### $\blacktriangleleft N$

#### WATERFRONT VIEW



SUNSET VIEW

Ê

BAY VIEW

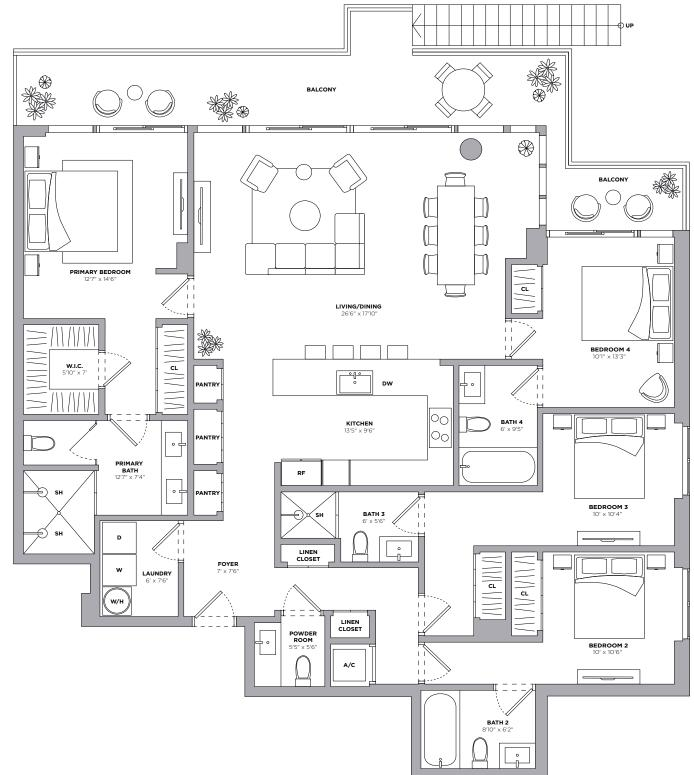


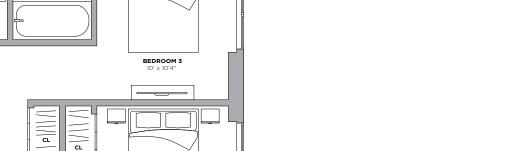
### 4 BEDROOMS 4.5 BATHROOMS

INTERIOR 2,111 SQ FT ~ 196 SQ M

EXTERIOR 338 SQ FT ~ 31 SQ M

TOTAL 2,449 SQ FT ~ 227 SQ M





Stated dimensions are measured to the exterior boundaries of the exterior walls and the centerline of interior demising walls and in fact vary from the dimensions that would be determined by using the description and definition of the "Unit" set forth in the Declaration (which generally only includes the interior airspace between the perimeter walls and excludes interior structural components). For your reference, the area of the Unit, determined in accordance with those defined unit boundaries, is 2,111 square footage. Note that measurements of rooms set forth on this floor plan are generally taken at the greatest points of each given room (as if the room were a perfect rectangle), without regard for any cutouts. Accordingly, the area of the actual room will typically be smaller than the product obtained by multiplying the stated length times width. All dimensions are approximate and may vary with actual construction, and all floor plans and development plans are subject to change. í



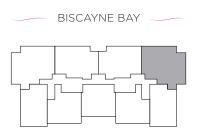


CL

### OPTION B

### **3 BEDROOMS** 4.5 BATHROOMS DEN





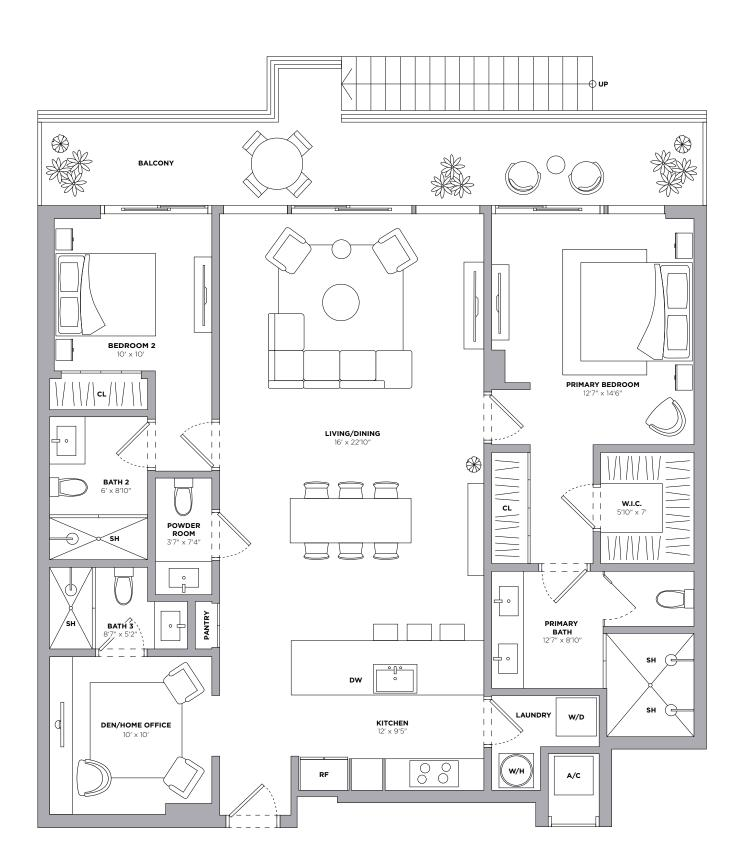
BAY VIEW

2 BEDROOMS 3.5 BATHROOMS DEN

INTERIOR 1,533 SQ FT ~ 142 SQ M

EXTERIOR 301 SQ FT ~ 28 SQ M

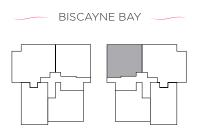
TOTAL 1,834 SQ FT ~ 170 SQ M



Stated dimensions are measured to the exterior boundaries of the exterior walls and the centerline of interior demising walls and in fact vary from the dimensions that would be determined by using the description and definition of the "Unit" set forth in the Declaration (which generally only includes the interior airspace between the perimeter walls and excludes interior structural components). For your reference, the area of the Unit, determined in accordance with those defined unit boundaries, is 1,533 square footage. Note that measurements of rooms set forth on this floor plan are generally taken at the greatest points of each given room (as if the room were a perfect rectangle), without regard for any cutouts. Accordingly, the area of the actual room will typically be smaller than the product obtained by multiplying the stated length times width. All dimensions are approximate and may vary with actual construction, and all floor plans and development plans are subject to change. í









Waterfront Collection

Residence 207 2 BEDROOMS + DEN

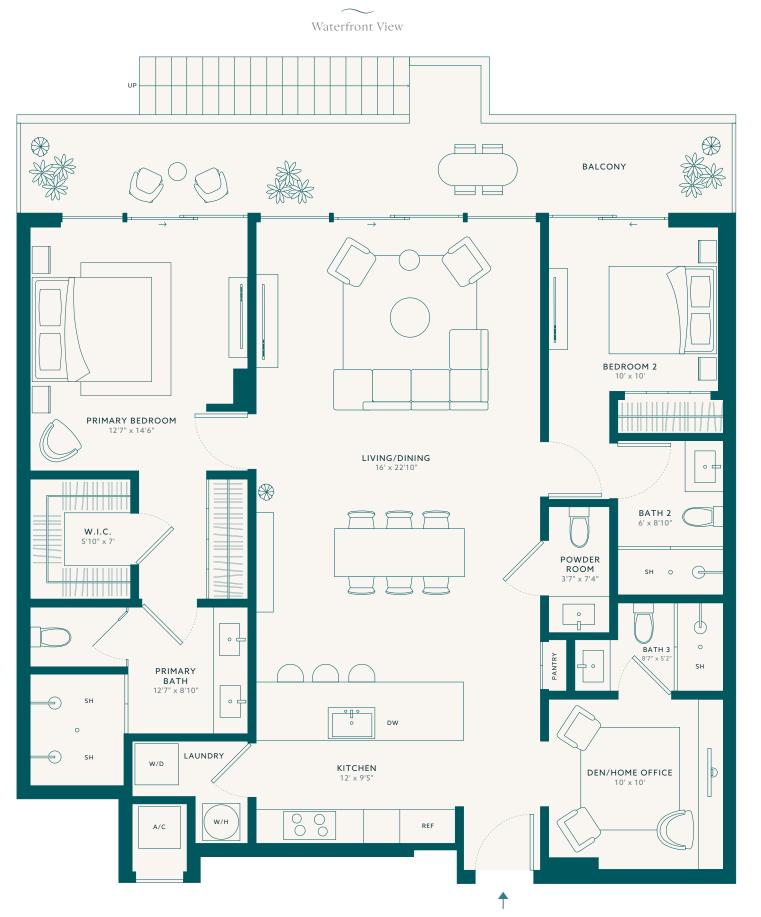
3.5 BATHROOMS

**INTERIOR** 1,533 SQ FT ~ 142 SQ M

EXTERIOR

301 SQ FT ~ 28 SQ M

**TOTAL** 1,834 SQ FT ~ 170 SQ M

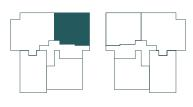


Stated dimensions are measured to the exterior boundaries of the exterior walls and the centerline of interior demising walls and in fact vary from the dimensions that would be determined by using the description and definition of the "Unit" set forth in the Declaration (which generally only includes the interior airspace between the perimeter walls and excludes interior structural components). For your reference, the area of the Unit, determined in accordance with those defined unit boundaries, is 1,533 square footage. Note that measurements of rooms set forth on this floor plan are generally taken at the greatest points of each given room (as if the room were a perfect rectangle), without regard for any cutouts. Accordingly, the area of the actual room will typically be smaller than the product obtained by multiplying the stated length times width. All dimensions are approximate and may vary with actual construction, and all floor plans are subject to change.





### WATERFRONT VIEW



SUNSET VIEW



BAY VIEW

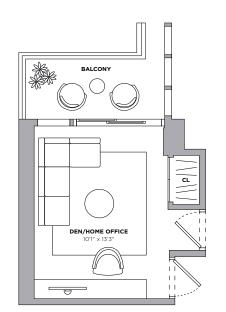


### 4 BEDROOMS 4.5 BATHROOMS

INTERIOR 2,111 SQ FT ~ 196 SQ M

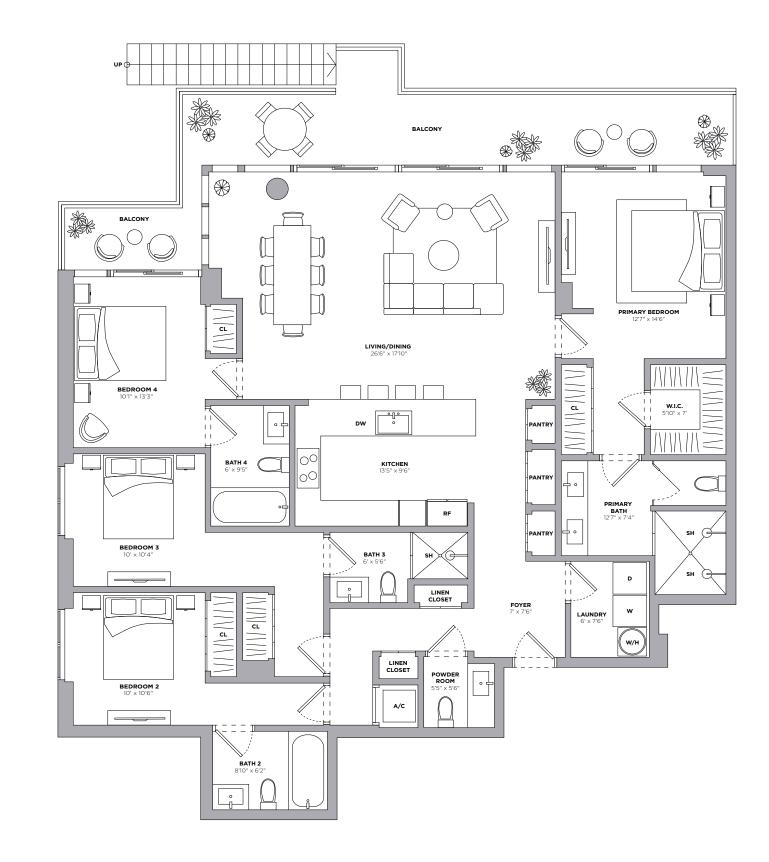
EXTERIOR 338 SQ FT ~ 31 SQ M

TOTAL 2,449 SQ FT ~ 227 SQ M



OPTION B

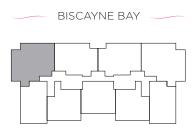
**3 BEDROOMS** 4.5 BATHROOMS DEN



Stated dimensions are measured to the exterior boundaries of the exterior walls and the centerline of interior demising walls and in fact vary from the dimensions that would be determined by using the description and definition of the "Unit" set forth in the Declaration (which generally only includes the interior airspace between the perimeter walls and excludes interior structural components). For your reference, the area of the Unit, determined in accordance with those defined unit boundaries, is 2,111 square footage. Note that measurements of rooms set forth on this floor plan are generally taken at the greatest points of each given room (as if the room were a perfect rectangle), without regard for any cutouts. Accordingly, the area of the actual room will typically be smaller than the product obtained by multiplying the stated length times width. All dimensions are approximate and may vary with actual construction, and all floor plans and development plans are subject to change. í



**∢**N



### Sunset Collection

Residence

2 BEDROOMS 2.5 BATHROOMS DEN

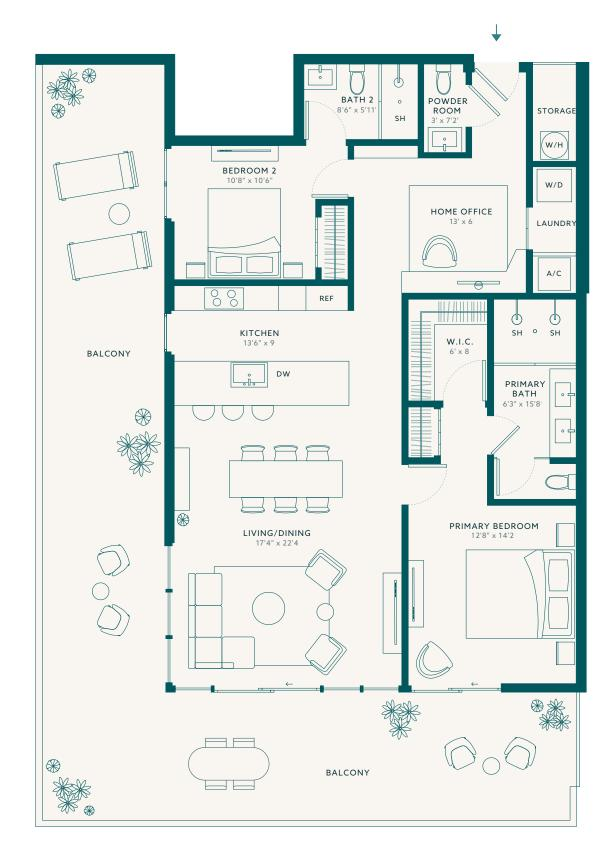


EXTERIOR

1,018 SQ FT ~ 94 SQ M

TOTAL

2,468 SQ FT ~ 229 SQ M



O Sunset View

Stated dimensions are measured to the exterior boundaries of the exterior walls and the centerline of interior demising walls and in fact vary from the dimensions that would be determined by using the description and definition of the "Unit" set forth in the Declaration (which generally only includes the interior airspace between the perimeter walls and excludes interior are structural components). For your reference, the area of the Unit, determined in accordance with those defined unit boundaries, is 1,450 square footage. Note that measurements of rooms set forth on this floor plan are generally taken at the greatest points of each given room (as if the room were a perfect rectangle), without regard for any cutouts. Accordingly, the area of the actual room will typically be smaller than the product obtained by multiplying the stated length times width. All dimensions are approximate and may vary with actual construction, and all floor plans are subject to change.



### $\blacktriangleleft N$

### WATERFRONT VIEW



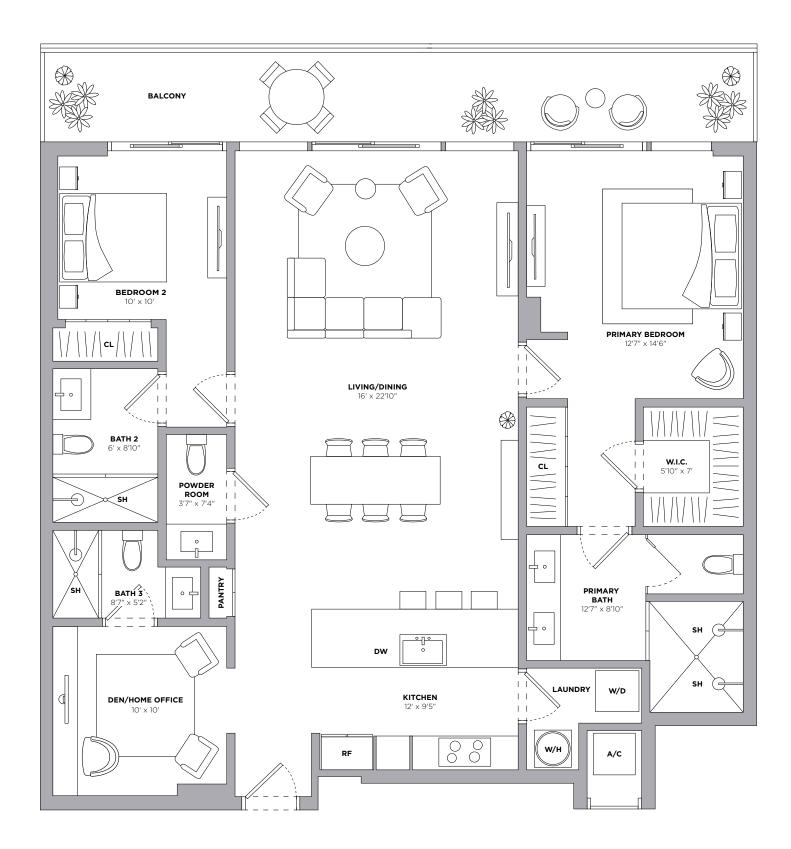
303 BAY VIEW

2 BEDROOMS 3.5 BATHROOMS DEN

INTERIOR 1,533 SQ FT ~ 142 SQ M

EXTERIOR 233 SQ FT ~ 22 SQ M

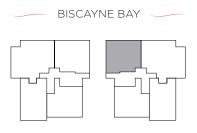
TOTAL 1,766 SQ FT ~ 164 SQ M



Stated dimensions are measured to the exterior boundaries of the exterior walls and the centerline of interior demising walls and in fact vary from the dimensions that would be determined by using the description and definition of the "Unit" set forth in the Declaration (which generally only includes the interior airspace between the perimeter walls and excludes interior structural components). For your reference, the area of the Unit, determined in accordance with those defined unit boundaries, is 1,533 square footage. Note that measurements of rooms set forth on this floor plan are generally taken at the greatest points of each given room (as if the room were a perfect rectangle), without regard for any cutouts. Accordingly, the area of the actual room will typically be smaller than the product obtained by multiplying the stated length times width. All dimensions are approximate and may vary with actual construction, and all floor plans are subject to change.



### ٩N



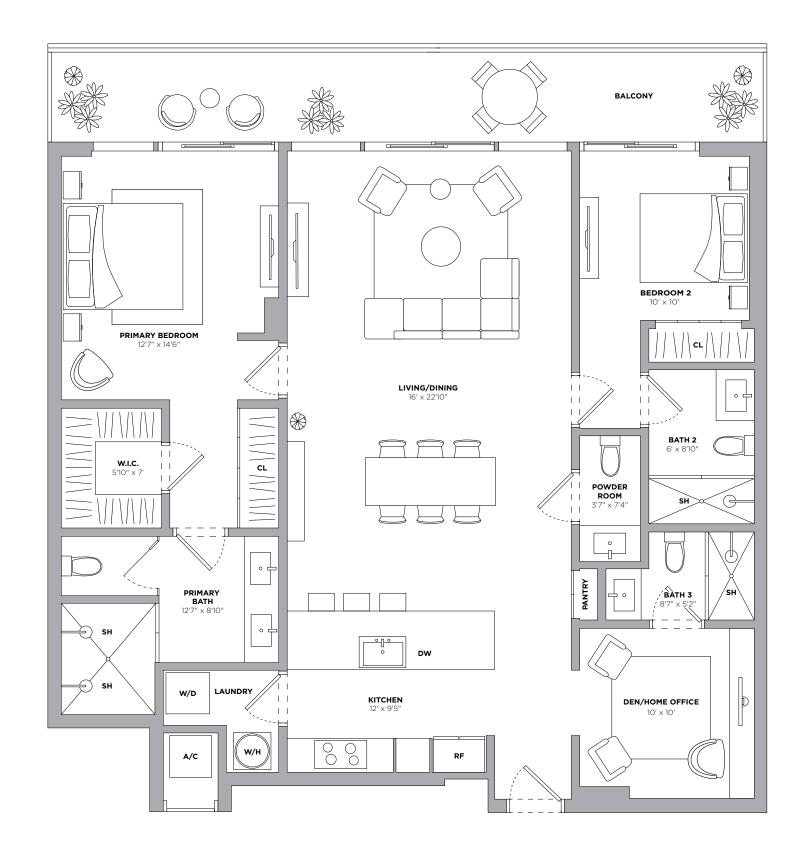
307 BAY VIEW

2 BEDROOMS 3.5 BATHROOMS DEN

INTERIOR 1,533 SQ FT ~ 142 SQ M

EXTERIOR 233 SQ FT ~ 22 SQ M

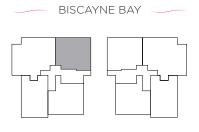
TOTAL 1,766 SQ FT ~ 164 SQ M



Stated dimensions are measured to the exterior boundaries of the exterior walls and the centerline of interior demising walls and in fact vary from the dimensions that would be determined by using the description and definition of the "Unit" set forth in the Declaration (which generally only includes the interior airspace between the perimeter walls and excludes interior structural components). For your reference, the area of the Unit, determined in accordance with those defined unit boundaries, is 1,533 square footage. Note that measurements of rooms set forth on this floor plan are generally taken at the greatest points of each given room (as if the room were a perfect rectangle), without regard for any cutouts. Accordingly, the area of the actual room will typically be smaller than the product obtained by multiplying the stated length times width. All dimensions are approximate and may vary with actual construction, and all floor plans and development plans are subject to change.



### ٩N



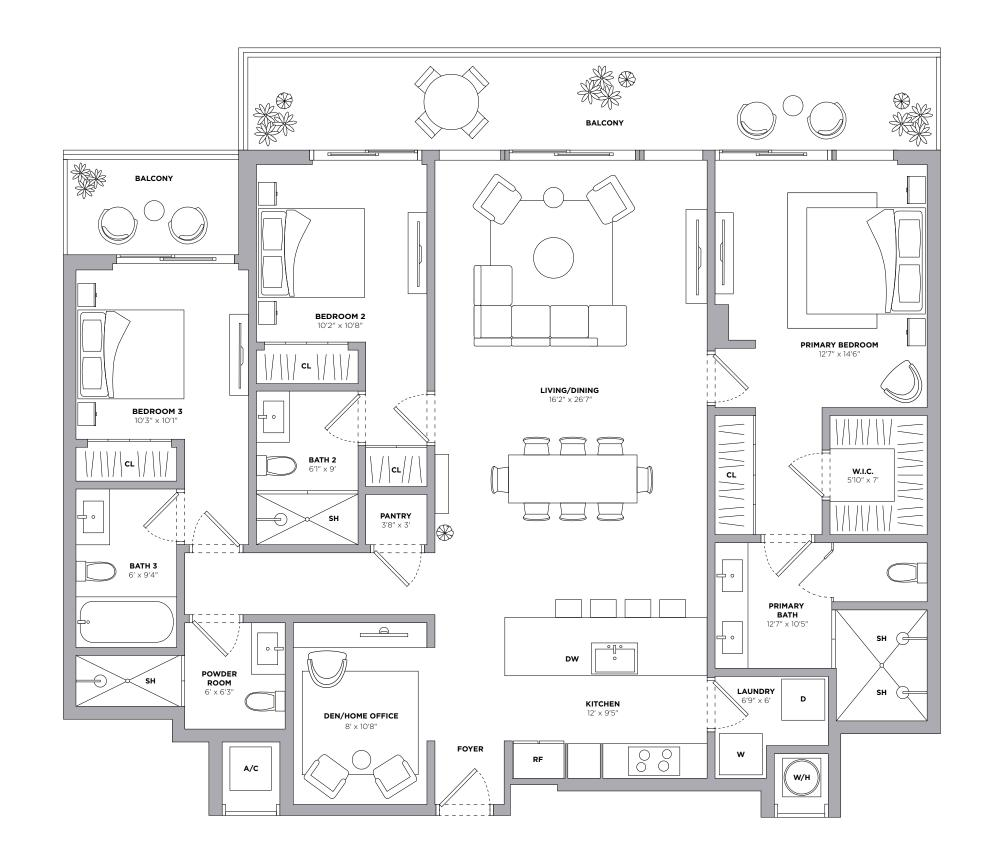
**503** 

### 3 BEDROOMS 4 BATHROOMS DEN

INTERIOR 1,811 SQ FT ~ 168 SQ M

EXTERIOR 307 SQ FT ~ 28 SQ M

TOTAL 2,118 SQ FT ~ 196 SQ M



Stated dimensions are measured to the exterior boundaries of the exterior walls and the centerline of interior demising walls and in fact vary from the dimensions that would be determined by using the description and definition of the "Unit" set forth in the Declaration (which generally only includes the interior airspace between the perimeter walls and excludes interior structural components). For your reference, the area of the Unit, determined in accordance with those defined unit boundaries, is 1,811 square footage. Note that measurements of rooms set forth on this floor plan are generally taken at the greatest points of each given room (as if the room were a perfect rectangle), without regard for any cutouts. Accordingly, the area of the actual room will typically be smaller than the product obtained by multiplying the stated length times width. All dimensions are approximate and may vary with actual construction, and all floor plans are subject to change.





SUNSET / CITY VIEW

Ê

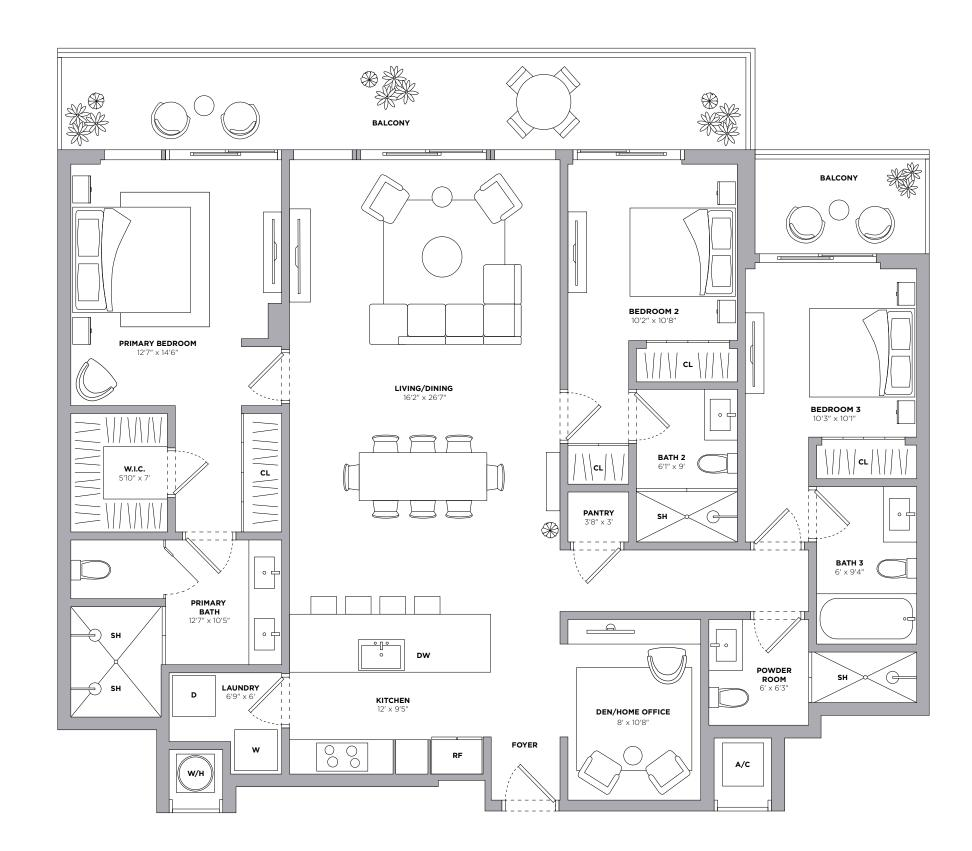
507 bay view

3 BEDROOMS 4 BATHROOMS DEN

INTERIOR 1,811 SQ FT ~ 168 SQ M

EXTERIOR 307 SQ FT ~ 28 SQ M

TOTAL 2,118 SQ FT ~ 196 SQ M



Stated dimensions are measured to the exterior boundaries of the exterior walls and the centerline of interior demising walls and in fact vary from the dimensions that would be determined by using the description and definition of the "Unit" set forth in the Declaration (which generally only includes the interior airspace between the perimeter walls and excludes interior structural components). For your reference, the area of the Unit, determined in accordance with those defined unit boundaries, is 1,811 square footage. Note that measurements of rooms set forth on this floor plan are generally taken at the greatest points of each given room (as if the room were a perfect rectangle), without regard for any cutouts. Accordingly, the area of the actual room will typically be smaller than the product obtained by multiplying the stated length times width. All dimensions are approximate and may vary with actual construction, and all floor plans are subject to change.





SUNSET / CITY VIEW

í







Lower Penthouse Residence

> 01 Level 7

Option A 4 BEDROOMS 4.5 BATHROOMS

Option B 3 BEDROOMS 4.5 BATHROOMS DEN

А BALCONY PRIMARY BEDROOM 12'7" x 14'6" W.I.C 3'9" x 5'5 BEDROOM 4 10'1" x 13'3" LIVING/DINING 22'4" x 18'2" W.I.C. 5'10" x 7 WC DW BATH 4 KITCHEN 6' x 9'5" 13'5" x 9'6" PRIMARY REF BATH 12'7" x 7'4" 🔶 ѕн BEDROOM 3 BATH 3 10' x 10'4" 6' x 5'6" 🕣 ѕн D LINEN CLOSET FOYER 7' x 7'6' w W/H LAUNDRY 6' x 7'6' LINEN CLOSET POWDER ROOM BEDROOM 2 10' x 10'6" A/C BATH 2 8'10" x 6'2"

BALCONY

**INTERIOR** 2,076 SQ FT ~ 193 SQ M

**EXTERIOR** 329 SQ FT ~ 30 SQ M

**TOTAL** 2,405 SQ FT ~ 223 SQ M

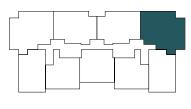
Stated dimensions are measured to the exterior boundaries of the exterior walls and the centerline of interior demising walls and in fact vary from the dimensions that would be determined by using the description and definition of the "Unit" set forth in the Declaration (which generally only includes the interior airspace between the perimeter walls and excludes interior structural components). For your reference, the area of the Unit, determined in accordance with those defined unit boundaries, is 2,076 square footage. Note that measurements of rooms set forth on this floor plan are generally taken at the greatest points of each given room (as if the room were a perfect rectangle), without regard for any cutouts. Accordingly, the area of the actual room will typically be smaller than the product obtained by multiplying the stated length times width. All dimensions are approximate and may vary with actual construction, and all floor plans are subject to change.







### WATERFRONT VIEW



SUNSET/CITY VIEW





LOWER PENTHOUSE RESIDENCE

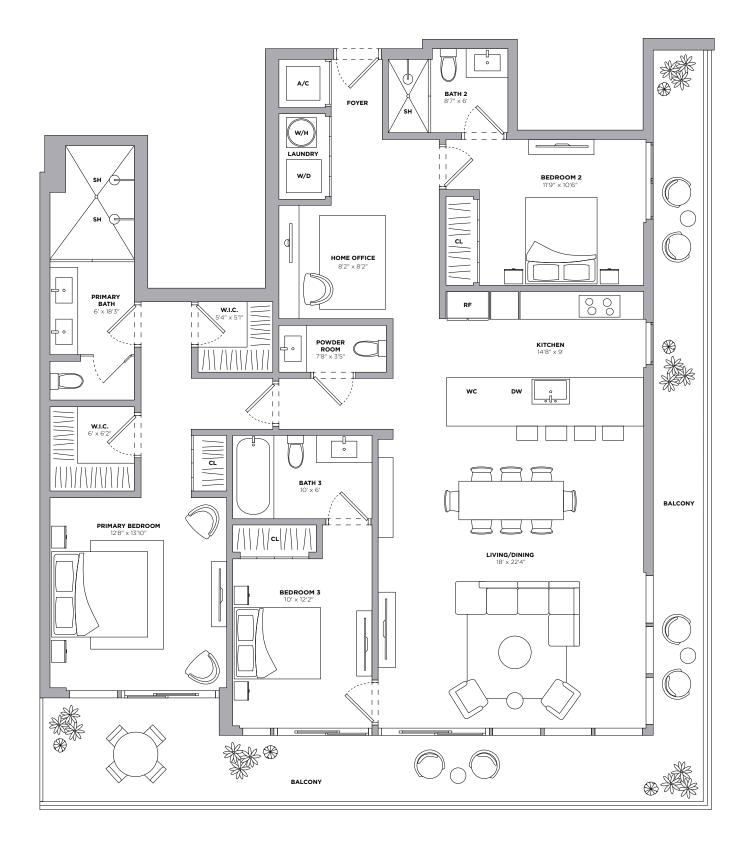
SUNSET CITY VIEW

LEVEL 7 **3 BEDROOMS 3.5 BATHROOMS** DEN

INTERIOR 1,834 SQ FT ~ 170 SQ M

EXTERIOR 540 SQ FT ~ 50 SQ M

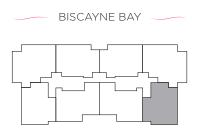
TOTAL 2,374 SQ FT ~ 220 SQ M



Stated dimensions are measured to the exterior boundaries of the exterior walls and the centerline of interior demising walls and in fact vary from the dimensions that would be determined by using the description and definition of the "Unit" set forth in the Declaration (which generally only includes the interior airspace between the perimeter walls and excludes interior structural components). For your reference, the area of the Unit, determined in accordance with those defined unit boundaries, is 1,834 square footage. Note that measurements of rooms set forth on this floor plan are generally taken at the greatest points of each given room (as if the room were a perfect rectangle), without regard for any cutouts. Accordingly, the area of the actual room will typically be smaller than the product obtained by multiplying the stated length times width. All dimensions are approximate and may vary with actual construction, and all floor plans and development plans are subject to change. í









### LOWER PENTHOUSE RESIDENCE

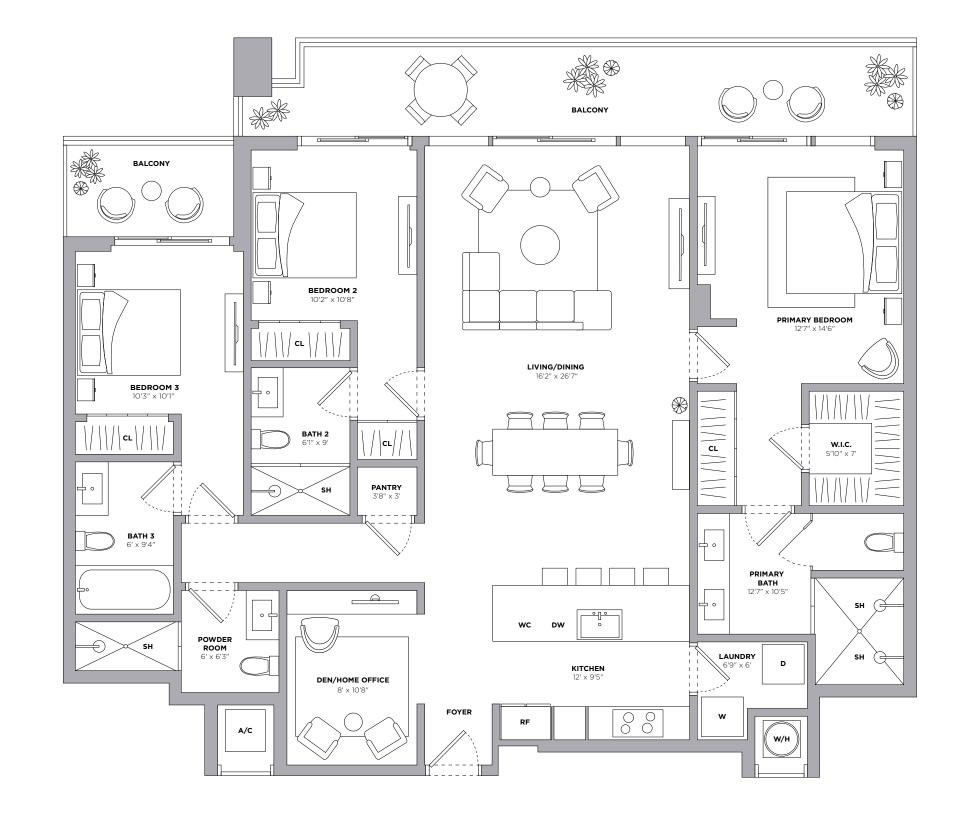
BAY VIEW

LEVEL 7 3 BEDROOMS 4 BATHROOMS DEN

INTERIOR 1,811 SQ FT ~ 168 SQ M

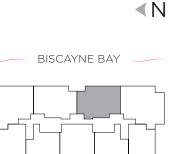
EXTERIOR 293 SQ FT ~ 27 SQ M

TOTAL 2,104 SQ FT ~ 195 SQ M



Stated dimensions are measured to the exterior boundaries of the exterior walls and the centerline of interior demising walls and in fact vary from the dimensions that would be determined by using the description and definition of the "Unit" set forth in the Declaration (which generally only includes the interior airspace between the perimeter walls and excludes interior structural components). For your reference, the area of the Unit, determined in accordance with those defined unit boundaries, is 1,811 square footage. Note that measurements of rooms set forth on this floor plan are generally taken at the greatest points of each given room (as if the room were a perfect rectangle), without regard for any cutouts. Accordingly, the area of the actual room will typically be smaller than the product obtained by multiplying the stated length times width. All dimensions are approximate and may vary with actual construction, and all floor plans are subject to change.

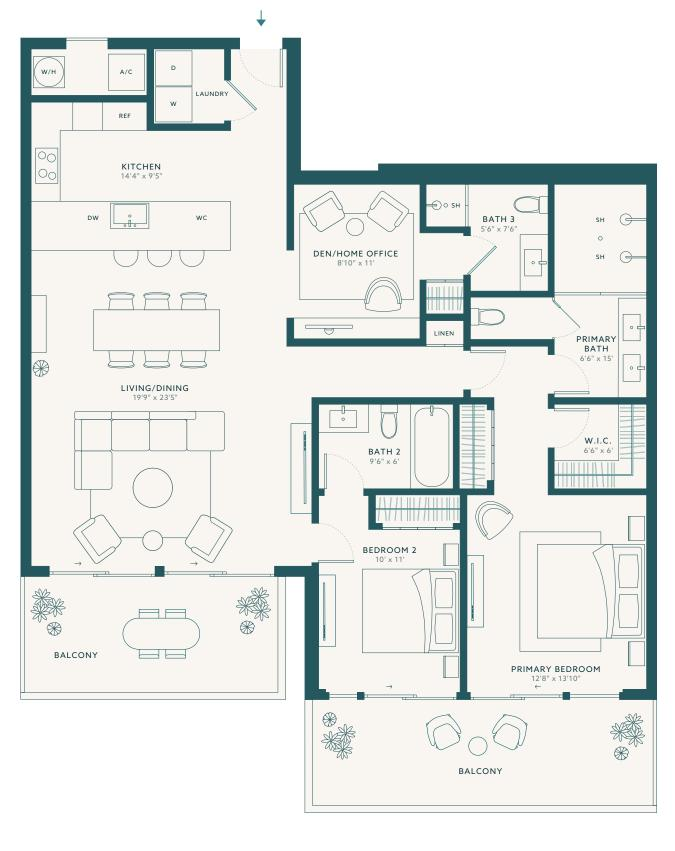




SUNSET / CITY VIEW

í





**INTERIOR** 1,616 SQ FT ~ 150 SQ M

EXTERIOR

340 SQ FT ~ 31 SQ M

TOTAL

1,956 SQ FT ~ 181 SQ M

O Sunset View

Stated dimensions are measured to the exterior boundaries of the exterior walls and the centerline of interior demising walls and in fact vary from the dimensions that would be determined by using the description and definition of the "Unit" set forth in the Declaration (which generally only includes the interior airspace between the perimeter walls and excludes interior structural components). For your reference, the area of the Unit, determined in accordance with those defined unit boundaries, is 1,616 square footage. Note that measurements of rooms set forth on this floor plan are generally taken at the greatest points of each given room (as if the room were a perfect rectangle), without regard for any cutouts. Accordingly, the area of the actual room will typically be smaller than the product obtained by multiplying the stated length times width. All dimensions are approximate and may vary with actual construction, and all floor plans are subject to change.





#### WATERFRONT VIEW







LOWER PENTHOUSE RESIDENCE

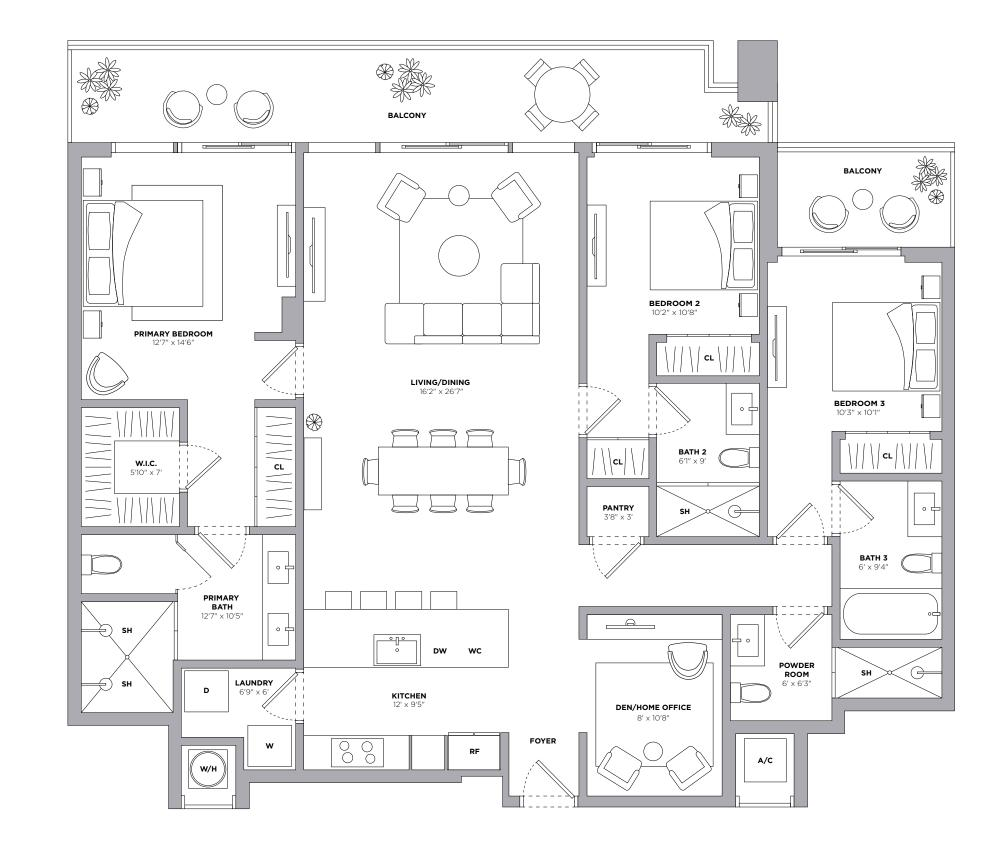
BAY VIEW

LEVEL 7 3 BEDROOMS 4 BATHROOMS DEN

INTERIOR 1,811 SQ FT ~ 168 SQ M

EXTERIOR 293 SQ FT ~ 27 SQ M

TOTAL 2,104 SQ FT ~ 195 SQ M



Stated dimensions are measured to the exterior boundaries of the exterior walls and the centerline of interior demising walls and in fact vary from the dimensions that would be determined by using the description and definition of the "Unit" set forth in the Declaration (which generally only includes the interior airspace between the perimeter walls and excludes interior structural components). For your reference, the area of the Unit, determined in accordance with those defined unit boundaries, is 1,811 square footage. Note that measurements of rooms set forth on this floor plan are generally taken at the greatest points of each given room (as if the room were a perfect rectangle), without regard for any cutouts. Accordingly, the area of the actual room will typically be smaller than the product obtained by multiplying the stated length times width. All dimensions are approximate and may vary with actual construction, and all floor plans are subject to change.





SUNSET / CITY VIEW

í



LOWER PENTHOUSE RESIDENCE

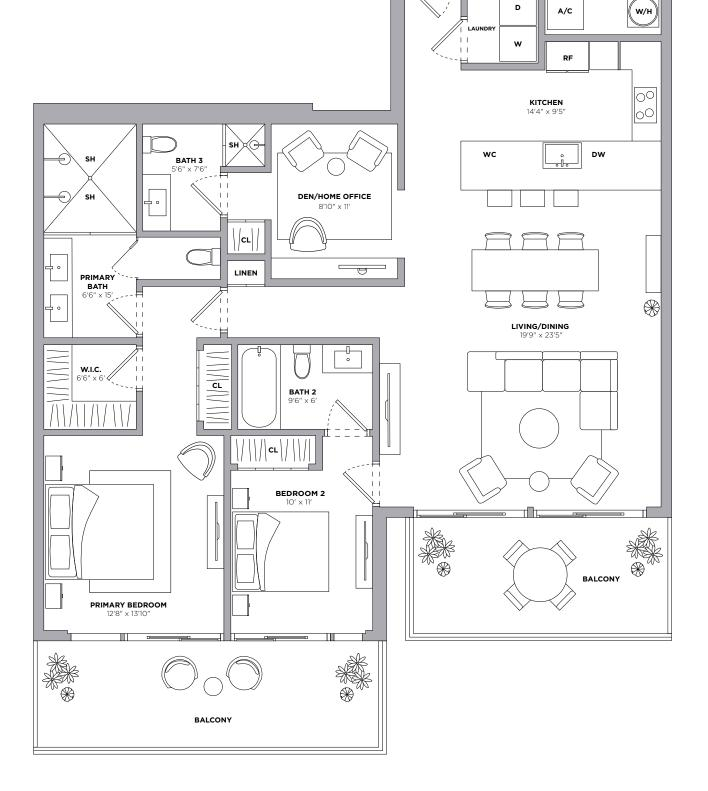
SUNSET CITY VIEW

LEVEL 7 2 BEDROOMS **3 BATHROOMS** DEN

INTERIOR 1,616 SQ FT ~ 150 SQ M

EXTERIOR 340 SQ FT ~ 31 SQ M

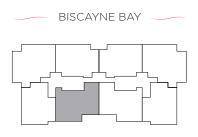
TOTAL 1,956 SQ FT ~ 181 SQ M



Stated dimensions are measured to the exterior boundaries of the exterior walls and the centerline of interior demising walls and in fact vary from the dimensions that would be determined by using the description and definition of the "Unit" set forth in the Declaration (which generally only includes the interior airspace between the perimeter walls and excludes interior structural components). For your reference, the area of the Unit, determined in accordance with those defined unit boundaries, is 1,616 square footage. Note that measurements of rooms set forth on this floor plan are generally taken at the greatest points of each given room (as if the room were a perfect rectangle), without regard for any cutouts. Accordingly, the area of the actual room will typically be smaller than the product obtained by multiplying the stated length times width. All dimensions are approximate and may vary with actual construction, and all floor plans and development plans are subject to change. í







ЪН

### LOWER PENTHOUSE RESIDENCE

BAY VIEW

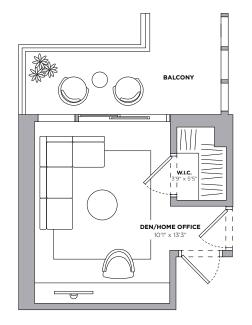


### LEVEL 7 4 BEDROOMS 4.5 BATHROOMS

INTERIOR 2,076 SQ FT ~ 193 SQ M

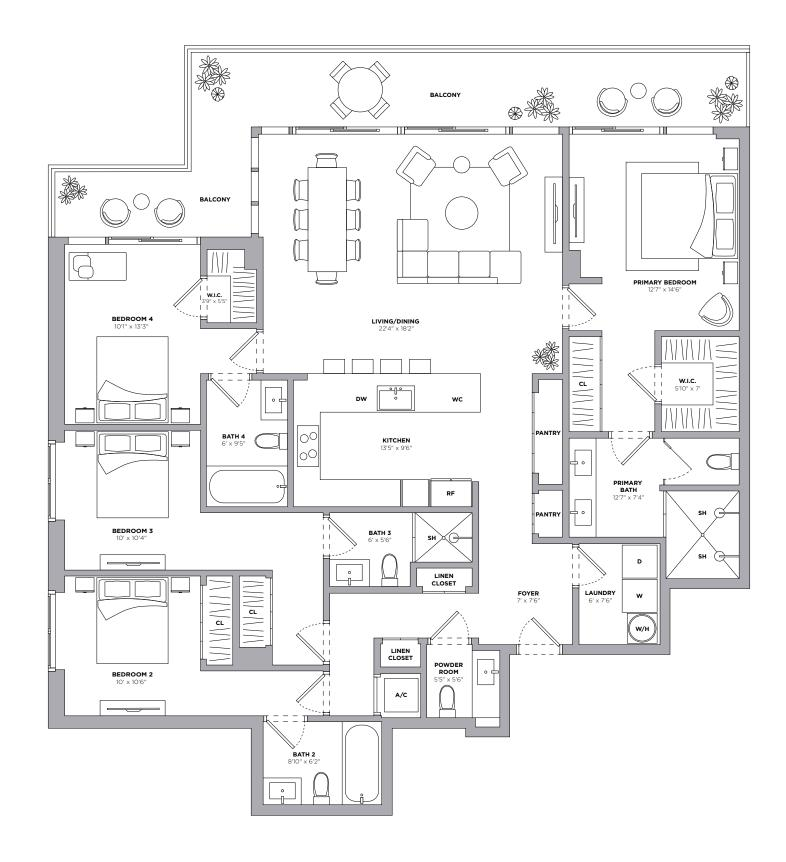
EXTERIOR 329 SQ FT ~ 30 SQ M

TOTAL 2,405 SQ FT ~ 223 SQ M



OPTION B

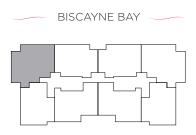
**3 BEDROOMS** 4.5 BATHROOMS DEN



Stated dimensions are measured to the exterior boundaries of the exterior walls and the centerline of interior demising walls and in fact vary from the dimensions that would be determined by using the description and definition of the "Unit" set forth in the Declaration (which generally only includes the interior airspace between the perimeter walls and excludes interior structural components). For your reference, the area of the Unit, determined in accordance with those defined unit boundaries, is 2,076 square footage. Note that measurements of rooms set forth on this floor plan are generally taken at the greatest points of each given room (as if the room were a perfect rectangle), without regard for any cutouts. Accordingly, the area of the actual room will typically be smaller than the product obtained by multiplying the stated length times width. All dimensions are approximate and may vary with actual construction, and all floor plans and development plans are subject to change. í







## LPH 10

LOWER PENTHOUSE RESIDENCE

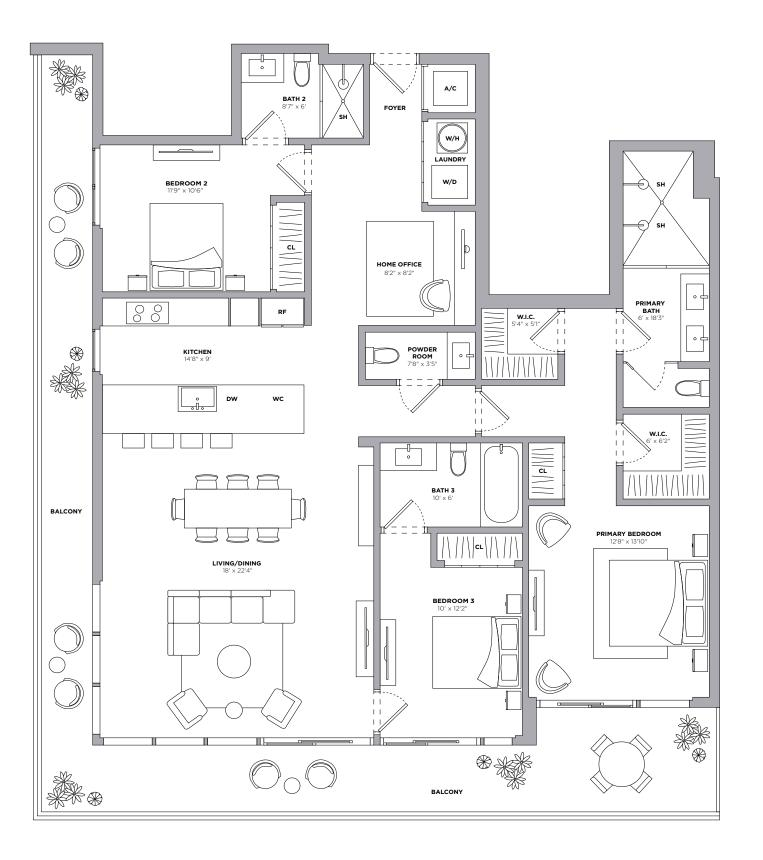
SUNSET CITY VIEW

LEVEL 7 3 BEDROOMS 3.5 BATHROOMS DEN

INTERIOR 1,834 SQ FT ~ 170 SQ M

EXTERIOR 540 SQ FT ~ 50 SQ M

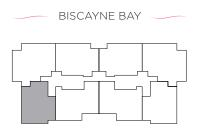
TOTAL 2,374 SQ FT ~ 220 SQ M



Stated dimensions are measured to the exterior boundaries of the exterior walls and the centerline of interior demising walls and in fact vary from the dimensions that would be determined by using the description and definition of the "Unit" set forth in the Declaration (which generally only includes the interior airspace between the perimeter walls and excludes interior structural components). For your reference, the area of the Unit, determined in accordance with those defined unit boundaries, is 1,834 square footage. Note that measurements of rooms set forth on this floor plan are generally taken at the greatest points of each given room (as if the room were a perfect rectangle), without regard for any cutouts. Accordingly, the area of the actual room will typically be smaller than the product obtained by multiplying the stated length times width. All dimensions are approximate and may vary with actual construction, and all floor plans are subject to change.









BAY VIEW

LEVEL 8

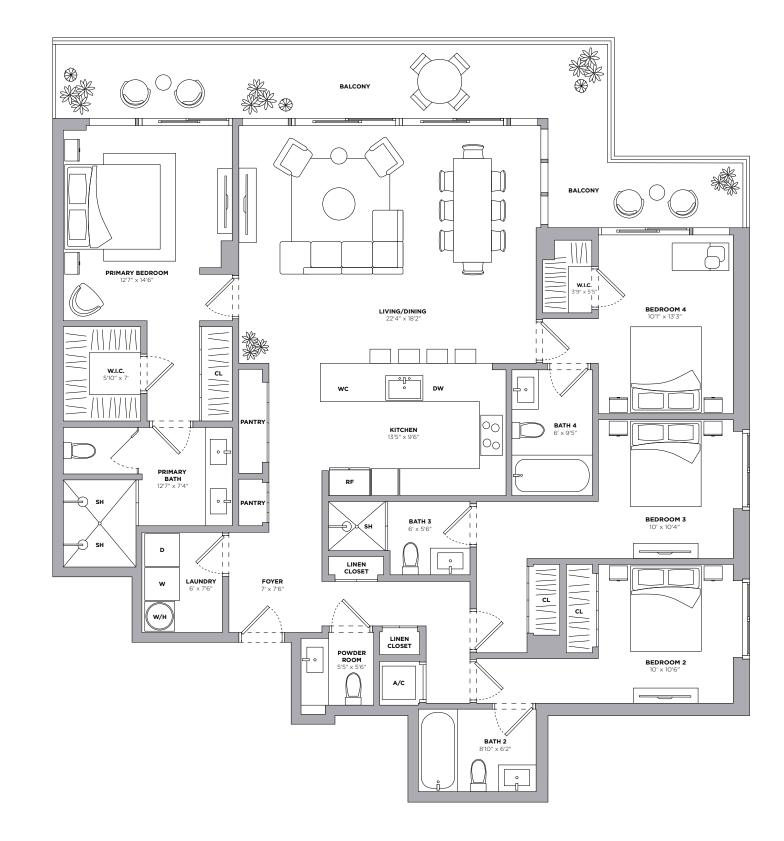
4.5 BATHROOMS

4 BEDROOMS

INTERIOR 2,076 SQ FT ~ 193 SQ M

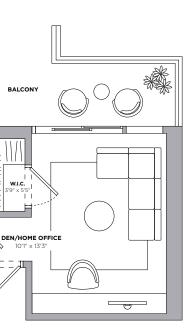
EXTERIOR 329 SQ FT ~ 30 SQ M

TOTAL 2,405 SQ FT ~ 223 SQ M



Stated dimensions are measured to the exterior boundaries of the exterior walls and the centerline of interior demising walls and in fact vary from the dimensions that would be determined by using the description and definition of the "Unit" set forth in the Declaration (which generally only includes the interior airspace between the perimeter walls and excludes interior structural components). For your reference, the area of the Unit, determined in accordance with those defined unit boundaries, is 2,076 square footage. Note that measurements of rooms set forth on this floor plan are generally taken at the greatest points of each given room (as if the room were a perfect rectangle), without regard for any cutouts. Accordingly, the area of the actual room will typically be smaller than the product obtained by multiplying the stated length times width. All dimensions are approximate and may vary with actual construction, and all floor plans and development plans are subject to change.





W.I.C.

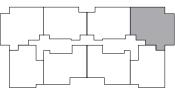
Ħii

OPTION B

**3 BEDROOMS** 4.5 BATHROOMS DEN



**∢**N





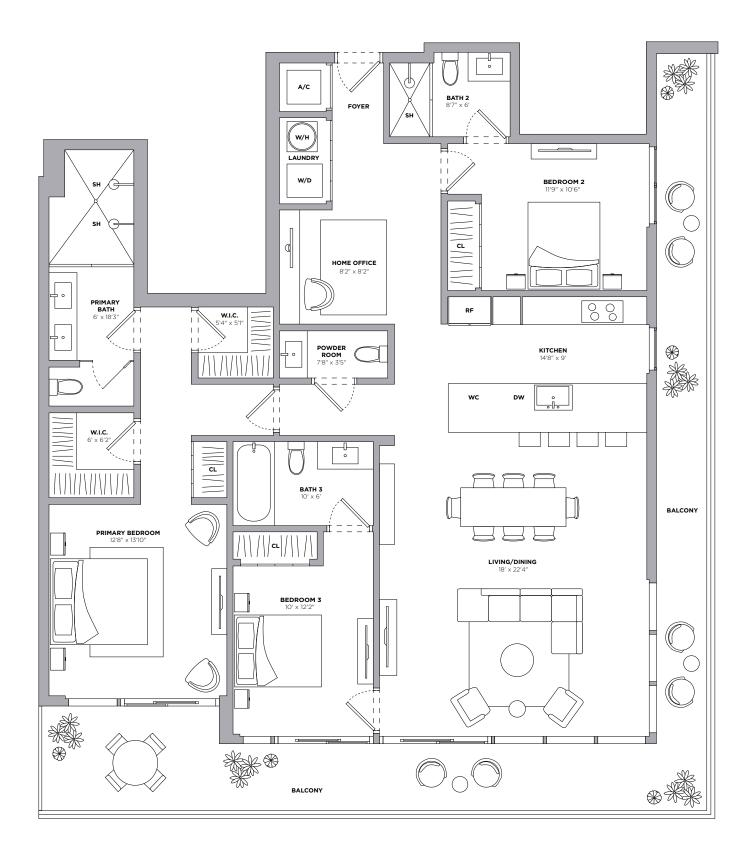
SUNSET CITY VIEW

LEVEL 8 **3 BEDROOMS 3.5 BATHROOMS** DEN

INTERIOR 1,834 SQ FT ~ 170 SQ M

EXTERIOR 540 SQ FT ~ 50 SQ M


TOTAL 2,374 SQ FT ~ 220 SQ M



Stated dimensions are measured to the exterior boundaries of the exterior walls and the centerline of interior demising walls and in fact vary from the dimensions that would be determined by using the description and definition of the "Unit" set forth in the Declaration (which generally only includes the interior airspace between the perimeter walls and excludes interior structural components). For your reference, the area of the Unit, determined in accordance with those defined unit boundaries, is 1,834 square footage. Note that measurements of rooms set forth on this floor plan are generally taken at the greatest points of each given room (as if the room were a perfect rectangle), without regard for any cutouts. Accordingly, the area of the actual room will typically be smaller than the product obtained by multiplying the stated length times width. All dimensions are approximate and may vary with actual construction, and all floor plans and development plans are subject to change. í









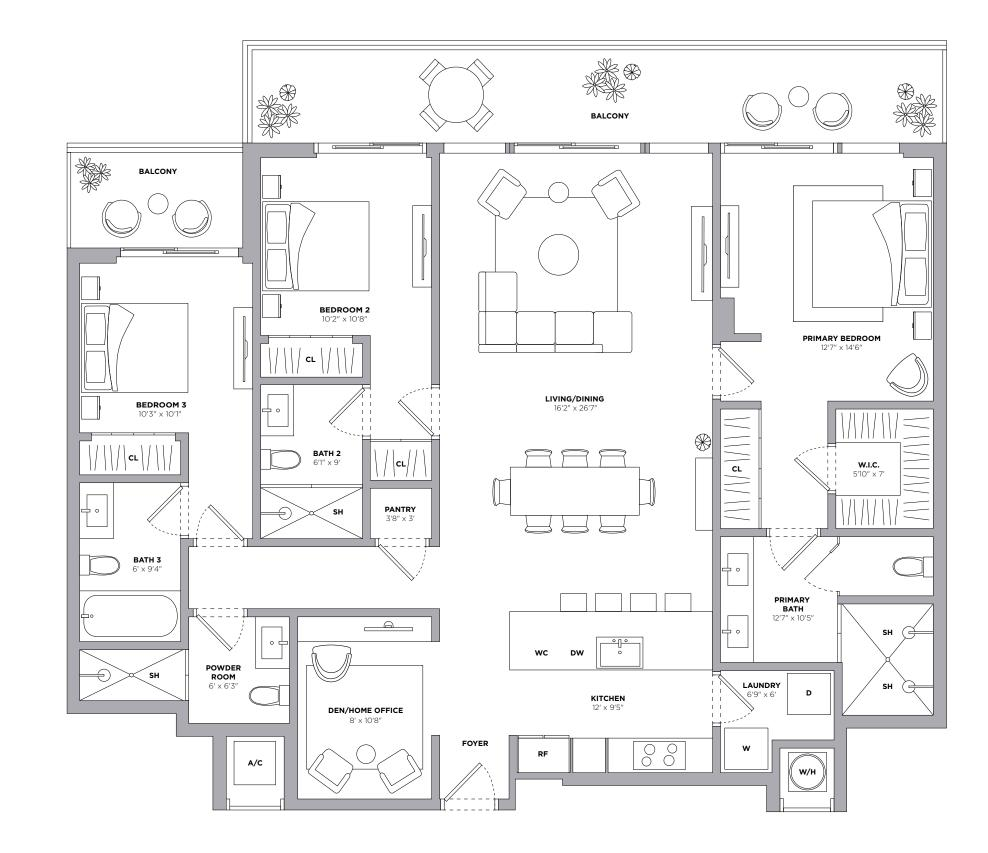
BAY VIEW

LEVEL 8 **3 BEDROOMS 4 BATHROOMS** DEN

INTERIOR 1,811 SQ FT ~ 168 SQ M

EXTERIOR 307 SQ FT ~ 28 SQ M

TOTAL 2,118 SQ FT ~ 196 SQ M



Stated dimensions are measured to the exterior boundaries of the exterior walls and the centerline of interior demising walls and in fact vary from the dimensions that would be determined by using the description and definition of the "Unit" set forth in the Declaration (which generally only includes the interior airspace between the perimeter walls and excludes interior structural components). For your reference, the area of the Unit, determined in accordance with those defined unit boundaries, is 1,811 square footage. Note that measurements of rooms set forth on this floor plan are generally taken at the greatest points of each given room (as if the room were a perfect rectangle), without regard for any cutouts. Accordingly, the area of the actual room will typically be smaller than the product obtained by multiplying the stated length times width. All dimensions are approximate and may vary with actual construction, and all floor plans and development plans are subject to change. í





UPH 04

UPPER PENTHOUSE RESIDENCE

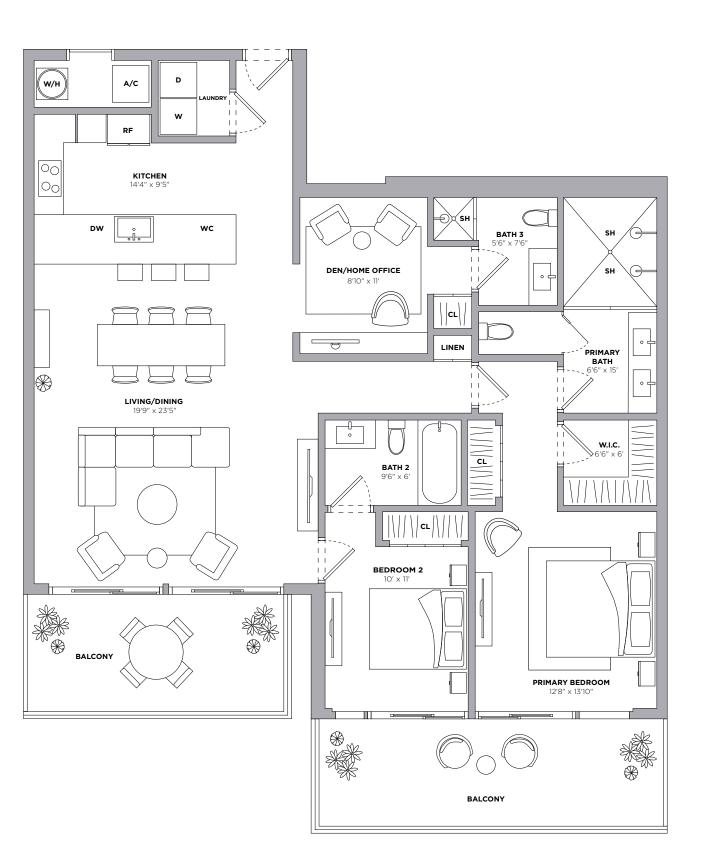
SUNSET CITY VIEW

LEVEL 8 2 BEDROOMS 3 BATHROOMS DEN

INTERIOR 1,616 SQ FT ~ 150 SQ M

EXTERIOR 340 SQ FT ~ 31 SQ M

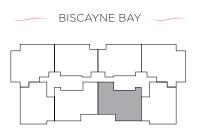
TOTAL 1,956 SQ FT ~ 181 SQ M



Stated dimensions are measured to the exterior boundaries of the exterior walls and the centerline of interior demising walls and in fact vary from the dimensions that would be determined by using the description and definition of the "Unit" set forth in the Declaration (which generally only includes the interior airspace between the perimeter walls and excludes interior structural components). For your reference, the area of the Unit, determined in accordance with those defined unit boundaries, is 1,616 square footage. Note that measurements of rooms set forth on this floor plan are generally taken at the greatest points of each given room (as if the room were a perfect rectangle), without regard for any cutouts. Accordingly, the area of the actual room will typically be smaller than the product obtained by multiplying the stated length times width. All dimensions are approximate and may vary with actual construction, and all floor plans are subject to change.









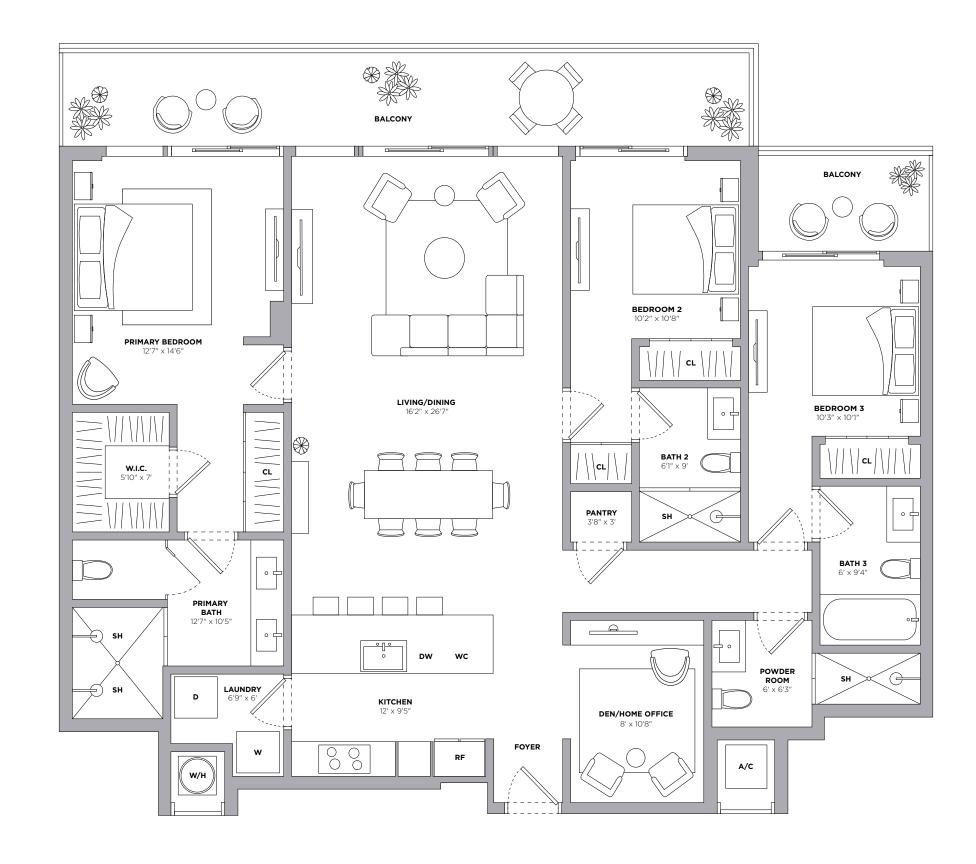
BAY VIEW

LEVEL 8 3 BEDROOMS 4 BATHROOMS DEN

INTERIOR 1,811 SQ FT ~ 168 SQ M

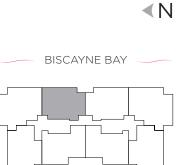
EXTERIOR 307 SQ FT ~ 28 SQ M

TOTAL 2,118 SQ FT ~ 196 SQ M



Stated dimensions are measured to the exterior boundaries of the exterior walls and the centerline of interior demising walls and in fact vary from the dimensions that would be determined by using the description and definition of the "Unit" set forth in the Declaration (which generally only includes the interior airspace between the perimeter walls and excludes interior structural components). For your reference, the area of the Unit, determined in accordance with those defined unit boundaries, is 1,811 square footage. Note that measurements of rooms set forth on this floor plan are generally taken at the greatest points of each given room (as if the room were a perfect rectangle), without regard for any cutouts. Accordingly, the area of the actual room will typically be smaller than the product obtained by multiplying the stated length times width. All dimensions are approximate and may vary with actual construction, and all floor plans are subject to change.





SUNSET / CITY VIEW

í



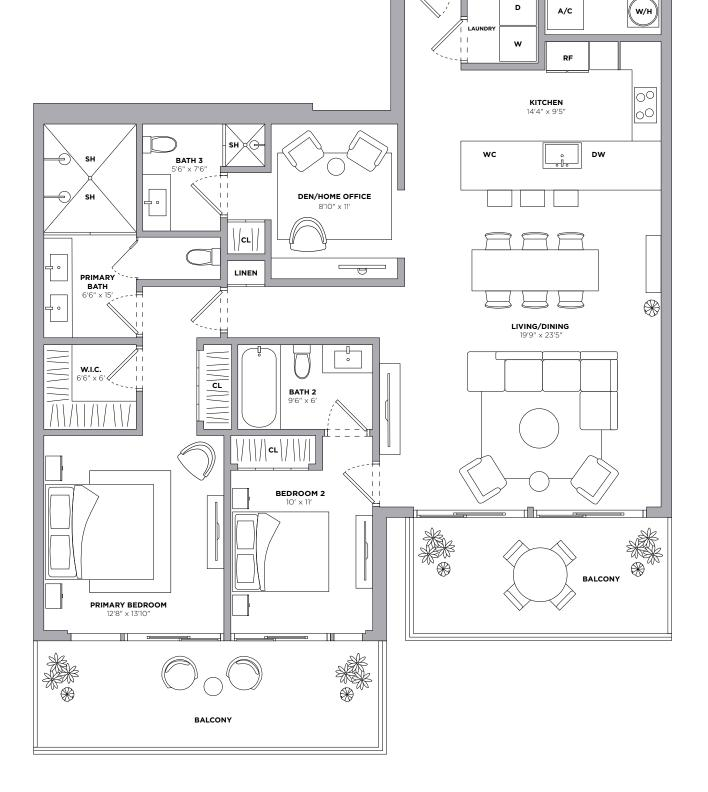
SUNSET CITY VIEW

LEVEL 8 2 BEDROOMS **3 BATHROOMS** DEN

INTERIOR 1,616 SQ FT ~ 150 SQ M

EXTERIOR 340 SQ FT ~ 31 SQ M


TOTAL 1,956 SQ FT ~ 181 SQ M



Stated dimensions are measured to the exterior boundaries of the exterior walls and the centerline of interior demising walls and in fact vary from the dimensions that would be determined by using the description and definition of the "Unit" set forth in the Declaration (which generally only includes the interior airspace between the perimeter walls and excludes interior structural components). For your reference, the area of the Unit, determined in accordance with those defined unit boundaries, is 1,616 square footage. Note that measurements of rooms set forth on this floor plan are generally taken at the greatest points of each given room (as if the room were a perfect rectangle), without regard for any cutouts. Accordingly, the area of the actual room will typically be smaller than the product obtained by multiplying the stated length times width. All dimensions are approximate and may vary with actual construction, and all floor plans and development plans are subject to change. í







[]PH

### UPPER PENTHOUSE RESIDENCE

BAY VIEW

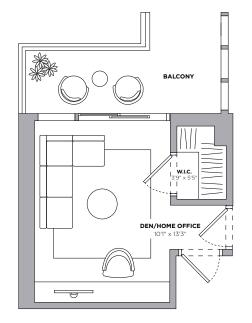


### LEVEL 8 4 BEDROOMS 4.5 BATHROOMS

INTERIOR 2,076 SQ FT ~ 193 SQ M


EXTERIOR 329 SQ FT ~ 30 SQ M

TOTAL 2,405 SQ FT ~ 223 SQ M



OPTION B


**3 BEDROOMS** 4.5 BATHROOMS DEN



Stated dimensions are measured to the exterior boundaries of the exterior walls and the centerline of interior demising walls and in fact vary from the dimensions that would be determined by using the description and definition of the "Unit" set forth in the Declaration (which generally only includes the interior airspace between the perimeter walls and excludes interior structural components). For your reference, the area of the Unit, determined in accordance with those defined unit boundaries, is 2,076 square footage. Note that measurements of rooms set forth on this floor plan are generally taken at the greatest points of each given room (as if the room were a perfect rectangle), without regard for any cutouts. Accordingly, the area of the actual room will typically be smaller than the product obtained by multiplying the stated length times width. All dimensions are approximate and may vary with actual construction, and all floor plans and development plans are subject to change. í







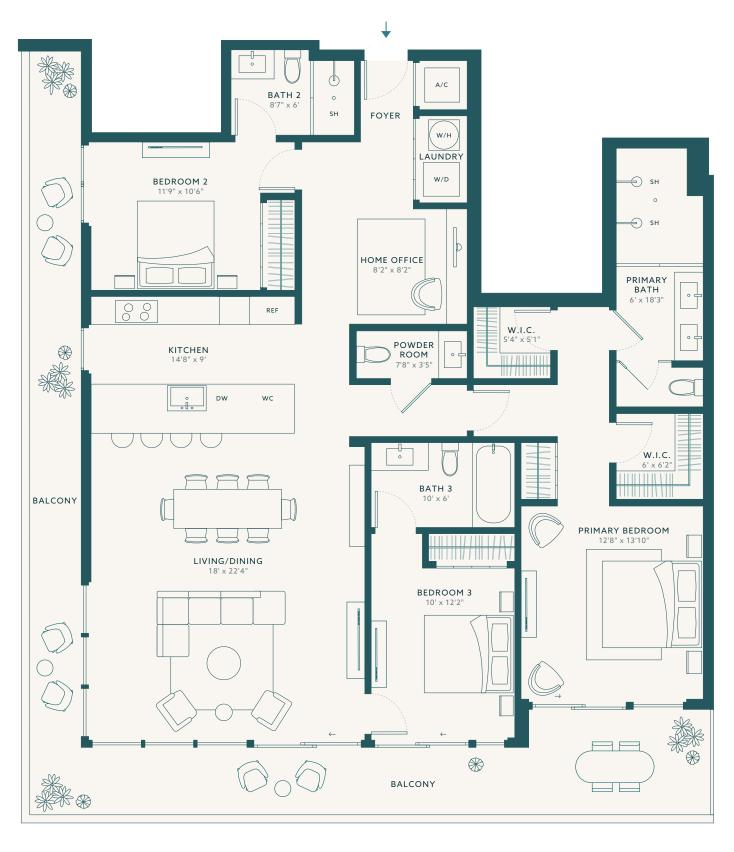


**INTERIOR** 1,834 SQ FT ~ 170 SQ M

EXTERIOR

540 SQ FT ~ 50 SQ M

**TOTAL** 2,374 SQ FT ~ 220 SQ M



O Sunset View

Stated dimensions are measured to the exterior boundaries of the exterior walls and the centerline of interior demising walls and in fact vary from the dimensions that would be determined by using the description and definition of the "Unit" set forth in the Declaration (which generally only includes the interior airspace between the perimeter walls and excludes interior structural components). For your reference, the area of the Unit, determined in accordance with those defined unit boundaries, is 1,834 square footage. Note that measurements of rooms set forth on this floor plan are generally taken at the greatest points of each given room (as if the room were a perfect rectangle), without regard for any cutouts. Accordingly, the area of the actual room will typically be smaller than the product obtained by multiplying the stated length times width. All dimensions are approximate and may vary with actual construction, and all floor plans are subject to change.



### < N

#### WATERFRONT VIEW

